ELECTRICAL SPECIFICATIONS

ELECTRICAL DRAWING LIST

- ELECTRICAL SPECIFICATIONS, LEGEND, & DRAWING LIST F001
- F100 SITE PLAN - PHOTOMETRIC SITE LIGHTING DETAILS E101
- E102 SITE LIGHTING DETAILS
- SITE PLAN POWER & SYSTEMS E110 E400 SINGLE LINE DIAGRAM & SITE POWER & SYSTEMS DETAILS

<u>GENERAL</u>

- CONFORM TO THE GENERAL CONDITIONS OF THE CONTRACT.
- THE ELECTRICAL CONTRACTOR SHALL COORDINATE AND PAY FOR NECESSARY INSPECTION PERTAINING TO THE INSTALLATION OF THEIR WORK.
- WORK MUST BE PERFORMED IN ACCORDANCE WITH THE LATEST EDITION OF THE ONTARIO ELECTRICAL SAFETY CODE, OCCUPATIONAL HEALTH AND SAFETY ACT, AND LOCAL CODES,
- MATERIALS SHALL CONFORM TO THE LATEST EDITION OF THE CANADIAN STANDARDS ASSOCIATION, AND LOCAL CODES DO NOT REDUCE THE STANDARDS ESTABLISHED BY THE DRAWINGS AND SPECIFICATIONS BY
- APPLYING ANY OF THE CODES REFERRED TO HEREIN. PROVIDE ALL MATERIALS AND DEVICES, ALL LABOUR AND TOOLS, AS WELL AS ANY MISCELLANEOUS MATERIALS REQUIRED TO COMPLETE THE WORK INDICATED ON THE DRAWINGS AND
- IN THESE SPECIFICATIONS ELECTRICAL EQUIPMENT IS SHOWN NOT TO SCALE (N.T.S.) ON DRAWINGS.
- ALL ELECTRICAL WORK SHALL BE PERFORMED BY LICENSED ELECTRICIANS HOLDING A VALID CERTIFICATE OF QUALIFICATION. CONTRACTOR SHALL MAKE A PERSONAL SITE VISIT TO CONFIRM ALL QUANTITIES, LOCATIONS, AND
- ARRANGEMENTS BEFORE PROCEEDING WITH THE WORK, CLAIMS FOR EXTRAS WILL NOT BE ACCEPTED FOR WORK RESULTING FROM CONDITIONS THAT WOULD HAVE BEEN EVIDENT UPON THOROUGH EXAMINATION OF THE SITE. REPAIR OR PAY FOR ALL DAMAGE TO THE BUILDING INCURRED BY THE WORK OF THIS DIVISION.
- THE OWNER'S PROPERTY MUST BE KEPT IN TIDY CONDITION. PROMPTLY REMOVE GARBAGE FROM THE SITE COORDINATE THE INSTALLATION OF WORK WITH OTHER TRADES. THE ELECTRICAL CONTRACTOR
- SHALL BE RESPONSIBLE FOR THE PROPER LAYOUT OF EQUIPMENT AND MATERIALS AND ENSURING THERE ARE NO INTERFERENCES WITH OTHER SYSTEMS. THE ELECTRICAL CONTRACTOR SHALL BE RESPONSIBLE FOR EXCAVATION AND BACK FILL REQUIRED
- FOR THE INSTALLATION OF UNDERGROUND WORK. BACK FILL MATERIAL MUST BE CLEAN AND PROPERLY COMPACTED. EQUIPMENT SHALL BE INSTALLED, TESTED, AND ADJUSTED AS PER THE MANUFACTURER'S
- INSTRUCTIONS, AND AS NECESSARY TO ENSURE OPTIMUM PERFORMANCE. EQUIPMENT SHALL BE INSTALLED TO ALLOW FOR EASY ACCESS AND MAINTENANCE. THE ELECTRICAL CONTRACTOR SHALL GUARANTEE WORK PERFORMED UNDER THIS CONTRACT FOR
- A PERIOD OF TWO (2) YEARS FROM THE DATE OF SUBSTANTIAL COMPLETION. MATERIALS AND EQUIPMENT SHALL BE NEW AND TOP QUALITY, EXCEPT WHERE NOTED OTHERWISE. THIS SPECIFICATION SHALL BE CONSIDERED TO BE THE BASE BID SPECIFICATION AND CONTRACTORS MUST CARRY THE BASE BID MANUFACTURER'S IN THEIR QUOTATION. ALTERNATE
- MANUFACTURER'S OF EQUIPMENT CAN ONLY BE OFFERED AS PROPOSED ALTERNATES WITH THE CORRESPONDING PRICE REDUCTIONS CLEARLY SHOWN ON A SEPARATE SHEET IF NECESSARY. THE INTENT OF THESE DRAWINGS AND SPECIFICATIONS IS TO PROVIDE A COMPLETE AND OPERATIONAL SYSTEM TO THE OWNER SUPPLIED AND INSTALLED BY THE ELECTRICAL CONTRACTOR. ERRORS OR OMISSIONS IN THE DRAWINGS OR SPECIFICATIONS SHALL BE BROUGHT TO THE
- ATTENTION OF THE CONTRACT ADMINISTRATOR IMMEDIATELY. 19. ENSURE THAT ALL EQUIPMENT SUPPLIED IS SUITABLE FOR THE RESPECTIVE VOLTAGE.

TEMPORARY FACILITIES AND WASTE DISPOSAL

- PROVIDE TEMPORARY STORAGE AS REQUIRED FOR ELECTRICAL CONSTRUCTION EQUIPMENT AND MATERIALS. THE ELECTRICAL CONTRACTOR IS RESPONSIBLE FOR STORAGE AND SECURITY OF MATERIALS AND EQUIPMENT ON THE JOB SITE. REMOVE ALL CONSTRUCTION WASTE FROM SITE.
- APPLY WASTE MANAGEMENT FOR REDUCTION, RECYCLING AND REUSE.

SUBMITTALS

- SUBMIT SHOP DRAWINGS OR PRODUCT DATA SHEETS, AS APPROPRIATE, TO CONTRACT ADMINISTRATOR FOR ALL ELECTRICAL EQUIPMENT AND DEVICES.
- CHANGES TO THE CONTRACT RESULTING FROM UNFORESEEN SITE CONDITIONS, OR CHANGES REQUIRED BY ANY AND ALL AUTHORITIES HAVING JURISDICTION SHALL BE SUBMITTED TO THE CONSULTANT.
- ONE (1) FULL SIZE SET OF AS-BUILT DRAWINGS AND SPECIFICATIONS SHALL BE MARKED AND SUBMITTED TO THE CONTRACT ADMINISTRATOR. CERTIFICATE OF INSPECTION AND APPROVAL FROM THE ELECTRICAL SAFETY AUTHORITY SHALL BE
- SUBMITTED TO THE CONTRACT ADMINISTRATOR. PROVIDE OPERATION AND MAINTENANCE (O&M) MANUALS, TEST RESULTS, CERTIFICATES, AND WARRANTIES. CONTRACTOR SHALL CREATE FIRST PAGE WITH CHART CLEARLY SHOWING REQUIRED MAINTENANCE ACTIVITIES AND ASSOCIATED SCHEDULE PER MANUFACTURER'S RECOMMENDATIONS.

GENERAL PRODUCT REQUIREMENTS

- ALL MATERIAL SHALL BE COMMERCIAL GRADE, NEW, WITHOUT DEFECT, AND C.S.A. APPROVED INCLUDING CONTROL PANEL AND COMPONENT ASSEMBLIES UNLESS NOTED OTHERWISE.
- PROVIDE APPROPRIATE ACCESSORIES TO COMPLETE THE INSTALLATION INCLUDING, BUT NOT
- LIMITED TO FASTENINGS, SUPPORTS, CONNECTORS, SEALANTS. ALL CONDUCTORS SHALL BE COPPER UNLESS NOTED OTHERWISE.
- REMOVE BURRS AND SHARP EDGES. PROVIDE SPARE PARTS IN ACCORDANCE WITH MANUFACTURER'S RECOMMENDATIONS.

PAINT, FINISHES LABELING AND SIGNAGE

- PROVIDE CERTIFICATION LABELS AND WARNING SIGNAGE IN ACCORDANCE WITH THE ELECTRICAL
- CODF PROVIDE LABELS ON ELECTRICAL DISTRIBUTION EQUIPMENT TO WARN PERSONS OF POTENTIAL
- ELECTRIC SHOCK AND ARC FLASH HAZARDS. THE OWNER SHALL PROVIDE ARC FLASH RATINGS WHERE REQUIRED.
- CLEARLY IDENTITY ALL DISTRIBUTION PANELS WITH LAMACOID LABELS. PROVIDE COMPLETE, CLEARLY LEGIBLE PANEL DIRECTORY MOUNTED INSIDE THE DOOR OF EACH
- DISTRIBUTION PANEL, DETERMINE ALL LOADS AND INCLUDE IN PANEL DIRECTORY.

ELECTRICAL EXECUTION REQUIREMENTS

- PROVIDE APPROPRIATE ACCESSORIES TO COMPLETE THE INSTALLATION INCLUDING, BUT NOT
- LIMITED TO FASTENINGS, SUPPORTS, CONNECTORS, SEALANTS. INSTALL ALL MATERIALS IN A NEAT WORKMAN LIKE MANNER, PLUMB, SQUARE AND STRAIGHT WITH RESPECT TO BUILDING LINES. MAINTAIN PHASE SEQUENCE AND COLOUR CODING.
- ENSURE THAT SLEEVES AND OPENINGS FOR THIS DIVISION ARE INSTALLED IN FOOTINGS.
- FOUNDATIONS, AND SLABS BEFORE CONCRETE IS POURED. BE PRESENT DURING EXCAVATING AND BACKFILLING WORK WHERE ELECTRICAL SERVICES ARE
- INSTALLED-ENSURE ROUTE, DEPTH, AND BACKFILL MATERIALS ARE AS SPECIFIED. PROVIDE
- MARKING TAPES. ARRANGE INSPECTIONS PRIOR TO BACKFILL. COORDINATE THE INSTALLATION OF REQUIRED SUPPORTING DEVICES AND SET SLEEVES IN
- CAST-IN-PLACE CONCRETE, MASONRY WALLS, AND OTHER STRUCTURAL COMPONENTS AS THEY ARE CONSTRUCTED COORDINATE ARRANGEMENT, MOUNTING AND SUPPORT OF ELECTRICAL EQUIPMENT:
- 7.1. TO PROVIDE FOR EASE OF MAINTENANCE, OPERATION OF DOORS AND ACCESS POINTS OF
- THE EQUIPMENT WITH MINIMUM INTERFERENCE TO OTHER INSTALLATIONS; 7.2. SUCH THAT RACEWAYS, CABLES, WIREWAYS WILL BE CLEAR OF OBSTRUCTIONS AND OF THE WORKING AND ACCESS SPACE OF OTHER EQUIPMENT; 7.3. SUCH THAT NAMEPLATES AND LABELS ARE VISIBLE.

RACEWAY, JUNCTION BOXES AND ENCLOSURES

- CLEAN CONDUIT OF OBSTRUCTIONS BEFORE PULLING WIRE. PROVIDE KNOCK-OUT PLUGS AND COVER PLATES TO COVER ALL REMAINING OPENINGS ON PANELS
- AND JUNCTION BOXES.
- ENSURE WEATHERPROOF ENCLOSURES ARE SEALED TIGHT EXCEPT FOR ANY APPROPRIATE DRAIN HOLES OR VENTS.
- PROVIDE BUSHINGS FOR PIPE SLEEVES TO PROTECT EMERGING CONDUCTORS. PROVIDE SLEEVES FOR PENETRATIONS UNLESS CORE-DRILLED HOLES OR FRAMED OPENINGS ARE
- SEAL SPACE OUTSIDE OF SLEEVES WITH GROUT. PROMPTLY PACK GROUT SOLIDLY BETWEEN SLEEVE
- AND WALL SO NO VOIDS REMAIN. TOOL EXPOSED SURFACES SMOOTH; PROTECT GROUT WHILE CURING PROVED WEATHERPROOF SEALS FOR EXTERIOR PENETRATIONS
- TEMPORARILY SEAL CONDUIT ENDS WHERE EXPOSED TO DIRT, FIBERS OR FLYINGS, WATER, OR FALLING DEBRIS DURING CONSTRUCTION.
- USE FITTINGS WITH EQUAL PROTECTION TO ENCLOSURE TYPE TO SEAL OUT WATER/OIL

THIS DRAWING IS THE EXCLUSIVE PROPERTY OF C.F. CROZIER & ASSOCIATES INC. AND THE REPRODUCTION OF ANY PART WITHOUT PRIOR WRITTEN CONSENT OF THIS OFFICE IS STRICTLY PROHIBITED.

- 2. THE CONTRACTOR SHALL VERIFY ALL DIMENSIONS, LEVELS, AND DATUMS ON SITE AND REPORT ANY DISCREPANCIES OR OMISSIONS TO THIS OFFICE PRIOR TO CONSTRUCTION.
- . THIS DRAWING IS TO BE READ AND UNDERSTOOD IN CONJUNCTION WITH ALL OTHER PLANS AND DOCUMENTS APPLICABLE TO THIS PROJECT.

4. DO NOT SCALE THE DRAWINGS.

5. ALL EXISTING UNDERGROUND UTILITIES TO BE VERIFIED IN THE FIELD BY THE CONTRACTOR PRIOR TO CONSTRUCTION.

- 9. PROTECT ENCLOSURES WITH SEALS/COVERS WHERE EXPOSED TO DIRT, FIBERS OR FLYINGS, WATER, FALLING DEBRIS, OR OTHER CONTAMINANTS DURING CONSTRUCTION. PANELBOARDS
- COVER EXPOSED PANELS TO PROTECT FROM DUST, PAINT AND OTHER CONTAMINANTS DURING CONSTRUCTION. CLEAN OUT DUST AND DEBRIS BEFORE ENERGIZING.

WIRES AND CABLES

- DO NOT SPLICE.
- ALL CONDUCTORS: COPPER. CONDUCTORS #14AWG AND LARGER: STRANDED.
- 4. PULL CABLE IN ACCORDANCE WITH MANUFACTURER'S RECOMMENDATIONS, USING CABLE GRIPS AND LUBRICANT SUITABLE FOR THE TYPE OF CABLE.

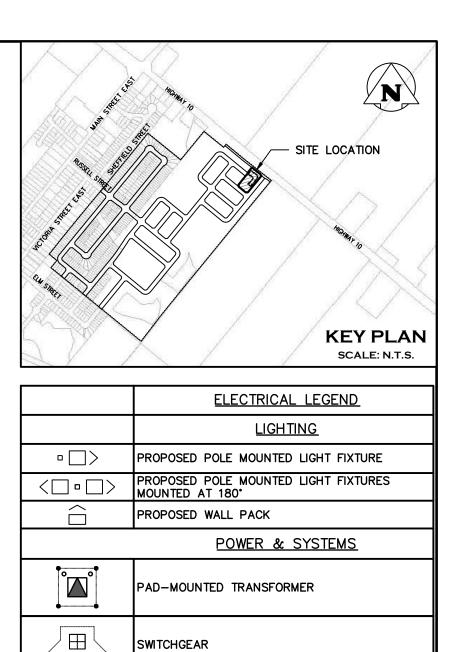
GROUNDING AND BONDING

- GROUNDING REQUIREMENTS ARE GENERALLY NOT SHOWN ON THE DRAWINGS. PROVIDE ALL GROUNDING PER THE LATEST ONTARIO ELECTRIC SAFETY CODE (OESC), ELECTRICAL SAFETY AUTHORITY (ESA) OR ANY OTHER LOCAL AUTHORITY REGARDLESS OF WHETHER IT HAS BEEN SHOWN. THIS INCLUDES EQUIPMENT GROUNDING AS WELL AS SYSTEM (SERVICE) AND DISTRIBUTION GROUNDING. PROVIDE ADDITIONAL SPECIFIC PROVISIONS AS INDICATED, INCLUDING GROUND CONNECTIONS, PROVIDE THESE INSTALLATIONS TO ELECTRICAL SAFETY CODE REGULATIONS. COLLECT ALL GROUNDING CONNECTIONS AT A COMMON POINT WHICH IN TURN IS CONNECTED TO
- THE MAIN SERVICE GROUND ARRANGE GROUNDS SUCH THAT UNDER NORMAL OPERATION CONDITIONS CURRENT FLOW IN ANY GROUND CONDUCTOR IS NOT OBJECTIONABLE AND WILL NOT HARM PERSONNEL OR EQUIPMENT. ARRANGE SERVICE GROUNDS AND DISTRIBUTIONS GROUND RESISTANCE READINGS WITHIN VALUES REQUIRED BY THE ELECTRICAL SAFETY CODE.

FIELD QUALITY CONTROL

- CAREFULLY CHECK WIRING FOR EACH SYSTEM TO ENSURE THAT THE SYSTEM WILL FUNCTION PROPERLY AS INDICATED BY WIRING AND SCHEMATIC DIAGRAMS AND DESCRIPTION OF OPERATION. TEST THE ELECTRICAL INSTALLATION FOR PROPER AND SAFE OPERATION IN ACCORDANCE WITH
- THE INTENT OF THE DRAWINGS AND SPECIFICATIONS. REPLACE COMPONENTS DAMAGED DURING TESTING AT NO ADDITIONAL COST TO THE OWNER.
- MEGGER ALL POWER CIRCUITS 600V AND ABOVE. 5. INSTRUCT OWNER OR OWNER'S REPRESENTATIVE IN OPERATION OF SYSTEMS.

ISSUE / REVISION DATE: DD/MM/YYYY DUNDALK COMMERCIA DRAFT FOR REVIEW 13/01/2022 TOWNSHIP OF SOUT PRELIMINARY NOT TO BE USED FOR CONSTRUCTION ELECTRICAL SPECIFICATIONS, LE LIST



SWITCHGEAR

X

D.B.

GROUNDING RODS

CCTV CAMERA

- RWB ---- RWB ---- PRIMARY CABLE RED, WHITE, & BLUE

SECONDARY CABLE

DIRECT BURIED

CONCRETE ENCASED DUCT BANK

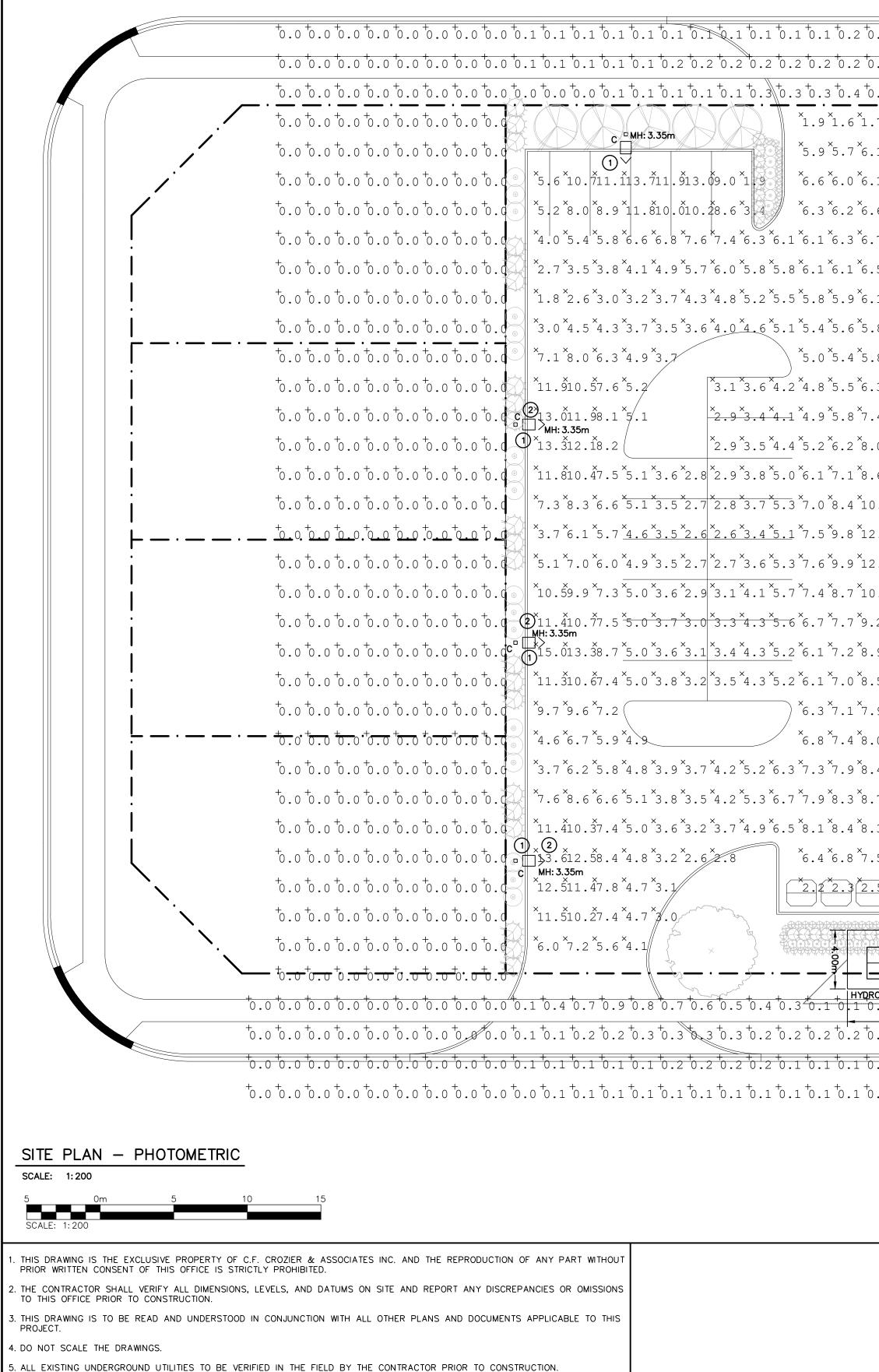
X DENOTES NUMBER OF DUCTS)

LINETYPES

ABBREVIATIONS

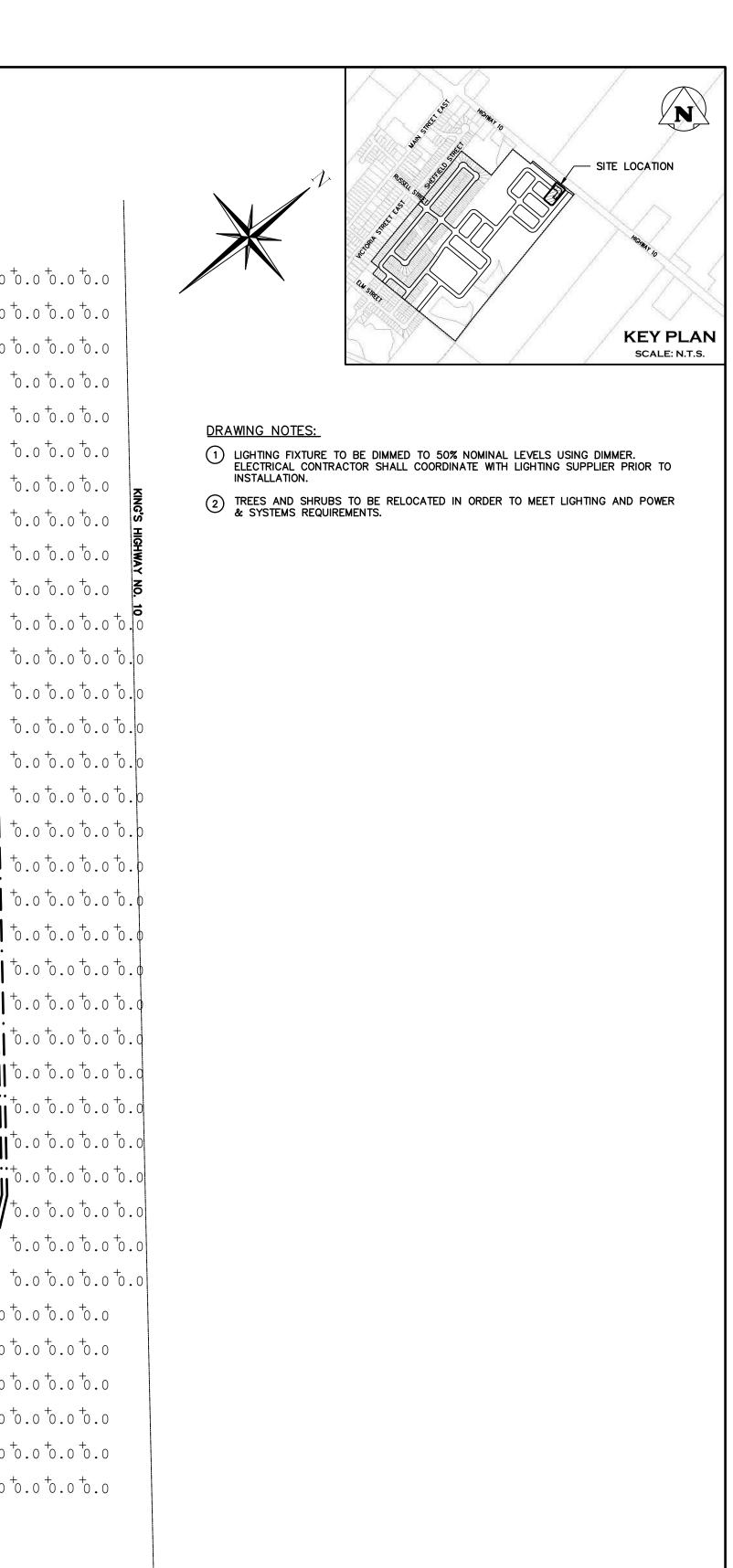
AL BLOCK THGATE		CROZIER	
			INFO@CFCROZIER.CA
EGEND, & DRAWING	Drawn By B.A.O.	Design By B.A.O./I.S.	Project 1060-5384
	Scale N.T.S.	Check By P.W.	Drawing E001

COLGAN CRESCENT

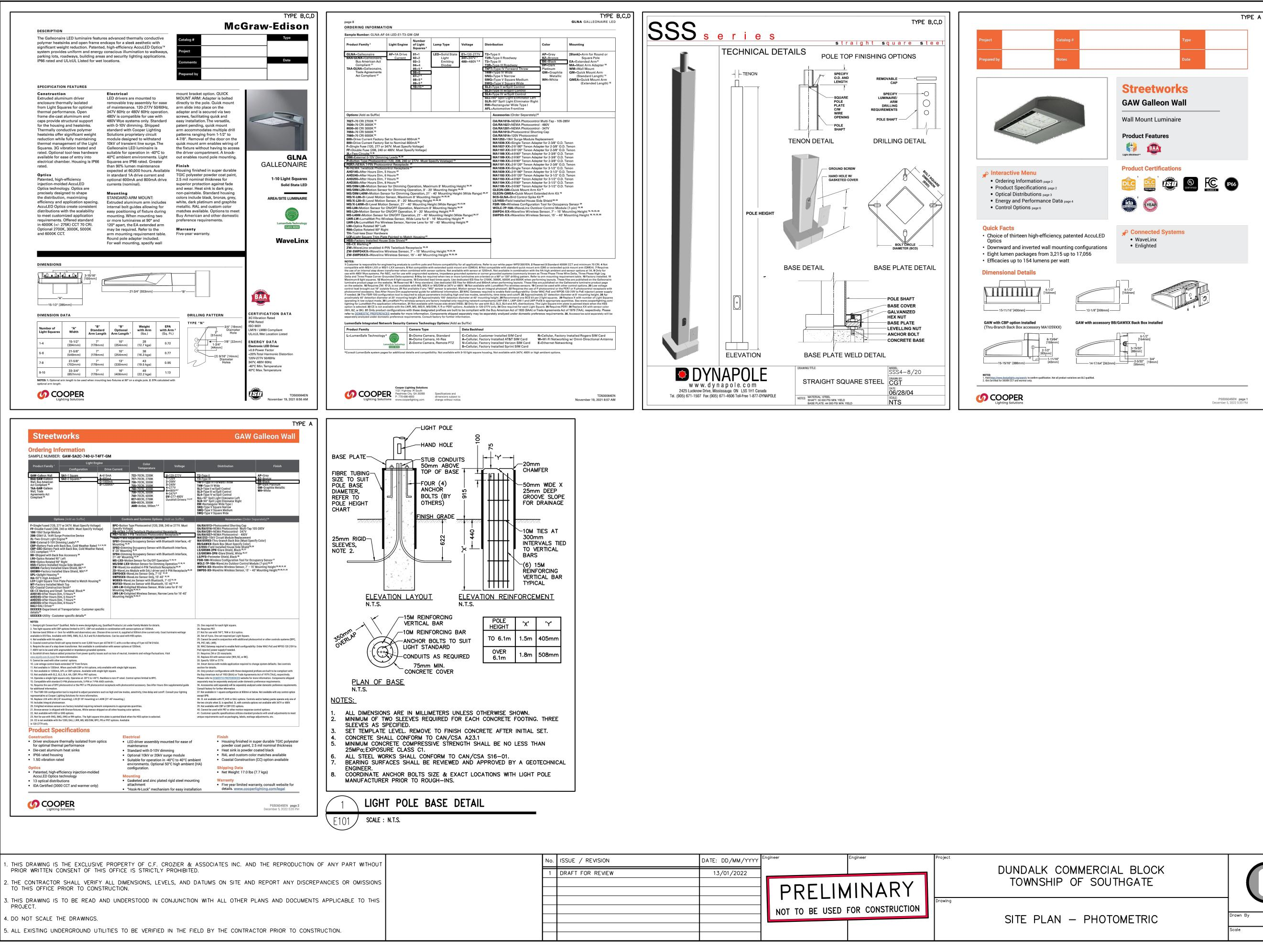


0.2 ⁺ 0.2 ⁺ 0.2 ⁺ 0.1 ⁺ 0.1 ⁺ 0.1 ⁺ 0.1 ⁺ 0.1 ⁺ 0.1 ⁺ 0.2 ⁺ 0.2 ⁺ 0.2 ⁺ 0.1 ⁺	* *0.0 ⁺ 0.0 ⁺ 0.0 ⁺ 0.0
0.3 0.3 0.3 0.2 0.2 0.2 0.2 0.2 0.2 0.2 0.2 0.2 0.2	*: ••.•••.•••.•*•.•*•
0.5 ⁺ / _{0.6} ⁺ / _{0.3} ⁺ / _{0.3} ⁺ / _{0.1} ⁺ / _{0.1} ⁺ / _{0.3} ⁺ / _{0.3} ⁺ / _{0.4} ⁺ / _{0.4} ⁺ / _{0.4} ⁺ / _{0.4} ⁺ / _{0.3} ⁺ / _{0.3} ⁺ / _{0.2} ⁺ / _{0.0} ⁺	
$\begin{array}{c} 1\\ 1\\ 1\\ 1\\ 1\\ 1\\ 1\\ 1\\ 1\\ 1\\ 1\\ 1\\ 1\\ $	
.7 [×] 7.5 [×] 7.7 [×] 6.9 [×] 6.7 [×] 6.5 [×] 6.0 [×] 5.3 [×] 4.6 [×] 4.1 [×] 3.8 ⁴ .3 [*] 6.1 [*] 9.0 [*] 13.1 ¹ 15.5 ¹ 16.9 ¹ 17.4 ¹ 16.5 ¹ 16.2 ¹ 15.1 ¹ 12.7 ¹ 13.6 17.3 ¹ 12.9 ⁸ .2	
	اا ۲
.1 ⁶ .5 ⁶ .8 ⁶ .8 ⁶ .8 ⁶ .8 ⁶ .6 ⁶ .1 ⁵ .6 ⁵ .1 ⁴ .5 ⁴ .8 ⁸ .0 ¹ .3.5 ¹ T. MH: 3.0m ⁺ 26.6 ¹ 7.0 ⁸ .6 ⁶ .6 ⁴ .8 ⁶ .6 ⁶ .1 ⁴ .8 ⁵ .0 ¹ .1 ⁴ .8 ⁵ .8 ⁵ .0 ¹ .1 ⁴ .8 ⁵ .8 ⁵ .1 ⁴ .8 ⁵ .1 ⁴ .8 ⁵ .8 ⁵ .8 ⁵ .1 ⁴ .8 ⁵ .8 ⁵ .8 ⁵ .1 ⁴ .8 ⁵ .8 ⁵ .8 ⁵ .8 ⁵ .1 ⁴ .8 ⁵	
$ \begin{array}{c} .8 & 6.2 & 6.5 & 6.8 & 6.9 & 6.6 & 6.1 & 5.6 & 5.0 & 4.4 \\ .8 & & & & 6.7 & 6.3 & 5.8 & 5.1 & 4.4 & 4.4 & 6.6 & 12.4 & 20.4 \\ \end{array} $	
.3 ⁷ .3 ⁷ .8 ⁸ .1 ^x 7.4 ⁶ .4 ⁵ .4 ⁴ .6 ⁴ .5 ⁶ .7 ¹ 2.2 ¹ 8. ¹ 3.7 ¹¹ .2 ⁶ .0	
$.4^{\underbrace{9.5}_{10.811}}.7 \qquad \qquad \begin{array}{c} & & \\ & $	
.0 ¹ 1.113.013.9 *8.4 ⁶ .3 ⁵ .3 ⁴ .9 ⁶ .3 ⁹ .5 ¹ 11. ¹ 3.110.86.1	
$.6^{1}1.213.415.015.413.611.98.97.26.25.76.89.7$ 11.	
$\begin{array}{c} \underbrace{\mathbf{x}_{111}, \underbrace{\mathbf{x}_{12}, \underbrace{\mathbf{x}_{14}}_{\mathbf{k}, \underbrace{\mathbf{c}}_{15}, \underbrace{1}_{12}, \underbrace{5}_{12}, \underbrace{0}_{10}, \underbrace{\mathbf{x}}_{5}, \underbrace{\mathbf{x}}_{\mathbf{k}}, \underbrace{\mathbf{x}}_{\mathbf{c}}, \underbrace{\mathbf{x}}_{\mathbf{k}}, $	II
2. <u>415.917.72</u> ,723.518.216.513.010.17.9 6.2 6.7 10.8 20 MH: 3.0m	ц. П
2. <u>3</u> 15. <u>5</u> 16. <u>7</u> 21, <u>5</u> 22. <u>3</u> 17. <u>1</u> 15. <u>9</u> 12. <u>8</u> 10. <u>1</u> 7. <u>9</u> <u>6.2</u> <u>7.0</u> <u>1</u> 1. <u>5</u> <u>+</u> <u>2</u> 2 <u>ROOM</u> <u>1</u> 3. <u>5</u> 11. <u>1</u>	
0.211.912.414.114.612.512.210.48.87.46.47.512.218.	
$.2^{\times 12.014.516.116.414.812.69.5}, 7.7^{\times 6.5}, 6.0^{\times 7.6}, 12.4^{-17}$	
$.9^{12.113.914}.8 \qquad / \ \ \ \ \ \ \ \ \ \ \ \ \ \ \ \ \ \$	
$.5^{1}0.511.712.4$ $(10.98.86.95.65.16.711.7)$ $(10.98.86.95.65.16.711.7)$ $(10.98.86.95.65.16.711.7)$ $(10.98.86.95.65.16.711.7)$ $(10.98.86.95.65.16.711.7)$ $(10.98.86.95.65.16.711.7)$ $(10.98.86.95.65.16.711.7)$ $(10.98.86.95.65.16.711.7)$ $(10.98.86.95.65.16.711.7)$ $(10.98.86.95.65.16.711.7)$ $(10.98.86.95.65.16.711.7)$ $(10.98.86.75.16.711.7)$ $(10.98.86.75.16.711.7)$ $(10.98.86.75.16.711.7)$ $(10.98.86.75.16.711.7)$ $(10.98.86.711.7)$ $(10.98.86.75.16.75.1711.7)$ $(10.98.75.16.75.1711.7)$ $(10.98.75.1711.7)$ $(10.98.75.75.1711.7)$ $(10.98.75.75.75.1711.7)$ $(10.98.75.75.75.75.75.75.75.75.75.75)$ $(10.98.75.75.75.75.75.75)$ $(10.98.75.75.75)$ $(10.98.75)$ $(10.98.75)$ $(10.98.75)$	
.9 ×8.9 [×] 7.8 [×] 6.6 [×] 5.6 [×] 5.0 [×] 6.3 [×] 10.	
.0 ⁸ .9 9.3 ⁸ .9 ⁸ .4 ⁷ .5 ⁶ .5 ⁵ .7 ⁵ .1 ⁶ .1 ¹ 0.014.516.46.2 ¹ 0.715.620.118.111.9 13.99.9	
.4 [*] 9.4 [*] 10.5 [*] 10.2 ⁹ .9 [*] 9.5 [*] 8.9 [*] 8.0 [*] 7.0 [*] 6.2 [*] 5.6 [*] 6.4 [*] 8.9 [*] 11.2 [*] 13.1 [*] 6.4 [*] 9.7 [*] 13.4 [*] 15.8 [*] 14.2 [*] 10.5 [*] / [*] 9.9 [*] 7.2	l
.7 [*] 9.8 [*] 10.9 [*] 10.7 [*] 10.6 [*] 10.9 [*] 10.8 [*] 9.8 [*] 8.9 [*] +9 + + + + + + + + + + + + + + + + + + +	· · · · · · · · · · · · · · · · · · ·
$.3^{9}.5^{1}0.410.711.012.513.0^{-11.310.710}0.912.013.413.511.795.29.0^{-5}.76.45.44.65.46.65.66.45.66.45.46.65.66.45.46.65.66.45.65.65.65.65.65.65.65.65.65.65.65.65.65$	// ;;
мн: 7.0m -5 2.9 +6.2 ⁺ 7.5 ⁺ 9.2 ⁺ 9.9 ⁺ 10. ³ 10. ³ 10. ³ 10 [*] 9.7 [*] 10. ⁸ 11. ⁸ 11. ⁶ 10. ² 6.7 [*] 7.9 [*] 8.0 [*] 7. ⁴ +6.7 ⁺ 5.7 ⁺ 4.4 ⁺ 3.1	
6.2 ⁺ 7.1 ⁺ 7.9 ⁺ 8.3 ⁺ 8.8 [*] 8.5 [*] 9.7 [*] 10.6 ¹ 0.5 [*] 9.3 [*] 7.9 [*] 7.2 [*] 7.4 [*] 6.8 ⁺ 6.0 ⁺ 5.8 ⁺ 6.0 ⁺	// // [*] • // [•] • · · ·
	// _{+0.0}
RO EASEMENT - + + + + + + + + + + + + + + + + + +	
$\begin{array}{c} \begin{array}{c} \textbf{9.00m} \\ 0.1 0.1 0.1 0.1 0.1 0.1 0.1 0.1 0.1 0.2 0.2 0.2 0.2 0.3 0.3 0.3 0.3 0.2 0.2 0.1 0.1 0.1 0.1 0.1 0.0 0.0 0.1 0.1 0.1$	
<u>0.1 0.1 0.1 0.1 0.1 0.1 0.1 0.1 0.1 0.1 </u>	
0.1 ⁺ 0.0 ⁺ 0.	
	11

No.	ISSUE / REVISION	DATE: DD/MM/YYYY	Engineer	Engineer	Project	
1	DRAFT FOR REVIEW	13/01/2022				UNDALK COMMERC
				/INARY		TOWNSHIP OF SOU
				FOR CONSTRUCTION	Drawing	
						SITE PLAN - PHO



CIAL BLOCK DUTHGATE		CROZIER	70544055101
OTOMETRIC	Drawn By B.A.O.	Design By B.A.O./I.S.	Project 1060-5384
	Scale 1:200	Check By P.W.	Drawing E100



nm AMFER
nm WIDE X nm DEEP DOVE SLOPE R DRAINAGE
TIES AT

ISSUE / REVISION DRAFT FOR REVIEW	DATE: DD/MM/YYYY 13/01/2022	Engineer PRELIMINARY	Project	DUNDALK COMMERCIAL BLOCK TOWNSHIP OF SOUTHGATE		M7IED 40H	E HARBOUREDGE BUILDING, Huron Street, Suite 301, Jllingwood, ON L9Y 4R3 705 446-3510 T 705 446-3520 F
			Drawing	SITE PLAN – PHOTOMETRIC	Drawn By B.A.O. Scale N.T.S.	y B.A.O. /I.S.	www.cfcrozier.ca info@cfcrozier.ca 1060-5384 E101

STATISTICS SCHEDULE										
DESCRIPTION		SYMBOL AVG(fc)		MAX(fc)	MIN(fc)	AVG/MIN				
ACCESSIBLE PARKING		*	7.6	12.4	4.3	1.8:1				
BUILDING WALKWAY		+	15.4	23.5	4.8	3.2:1				
DRIVE THRU		+	10.6	26.6	2.4	4.4:1				
DRIVE THRU ENTRANCE		+	10.0	13.2	6.2	1.6:1				
DRIVE THRU EXIT		*	10.0	19.5	1.6	6.3:1				
PARKING LOT		×	7.6	23.5	1.6	4.8:1				
SPEAKER AREA		*	10.2	14.2	6.8	1.5:1				

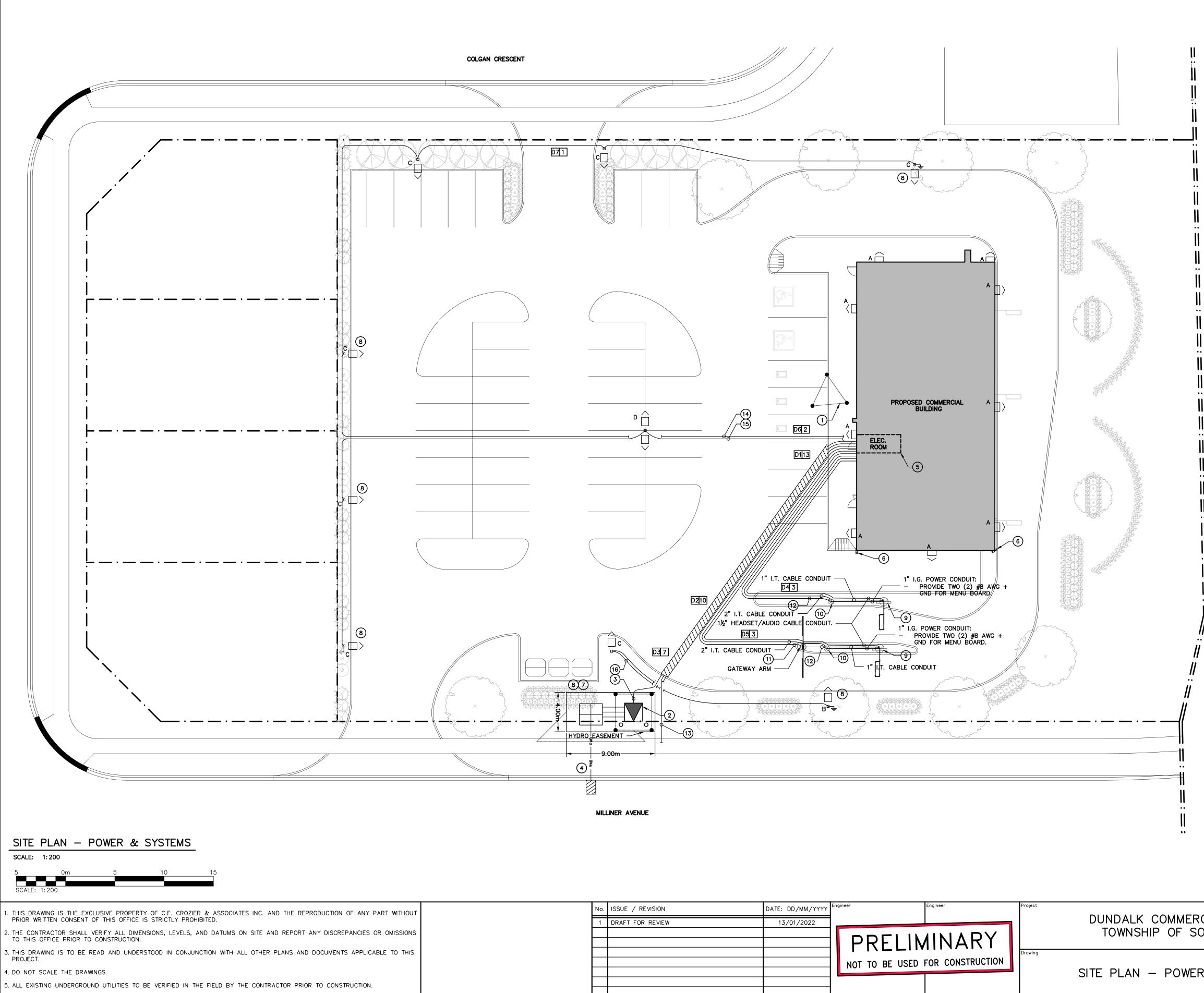
	LUMINAIRE SCHEDULE												
SYMBOL	LABEL	MANUFACTURER	CATALOG NUMBER	LIGHT LOSS FACTOR	DIMMING LIGHT LOSS FACTOR	MOUNTING HEIGHT	WATTAGE	DESCRIPTION					
$\Box \rangle$	А	COOPER	GAW-SA2C-740-U-T3-BK-PR7	0.85	N/A	MOUNNTED AT 3.0m (9.8')	113W	GAW GALLEON WALL PACK, 113W, WITH TYPE T3 DISTRIBUTION					
•	В	COOPER	GLNA-AF-10-LED-E1-SL2-BK-PER7-HSS	0.85	N/A	MOUNTED ON 6.1m (20') POLE ON 0.9m (3') CONCRETE BASE	558W	GLNA GALLEONAIRE LED AREA FIXTURE, 501W, WITH TYPE SL2 DISTRIBUTION, C/W HOUSE SIDE SHIELD. MOUNTED ON A SQUARE STEEL POLE.					
•	С	COOPER	GLNA-AF-06-LED-E1-SL4-BK-DIM-PER7 -HSS	0.85	0.425	SEE SHEET E100 FOR MOUNTING HEIGHT	333W	GLNA GALLEONAIRE LED AREA FIXTURE, 333W, WITH TYPE SL4 DISTRIBUTION, C/W HOUSE SIDE SHIELD. MOUNTED ON A SQUARE STEEL POLE.					
$\langle \Box \circ \Box \rangle$	D	COOPER	GLNA-AF-10-LED-E1-T4FT-BK-PER7 -HSS	0.85	N/A	MOUNTED ON 6.1m (20') POLE ON 0.9m (3') CONCRETE BASE	2×558W	GLNA GALLEONAIRE LED AREA FIXTURE, 558W, WITH TYPE T4FT DISTRIBUTION. MOUNTED ON A SQUARE STEEL POLE AT 180°.					

THE FOLLOWING NOTATIONS APPLY TO ALL LUMINAIRES IN SCHEDULE, UNLESS OTHERWISE NOTED:

 ALL LUMINAIRES SHALL UTILIZE HIGH POWER FACTOR.
ALL LED LUMINAIRES SHALL HAVE AT LEAST 50,000 HOURS WARRANTY INCLUDING DRIVERS. ALL LUMINAIRES COLOUR TEMPERATURE SHALL BE 4000K, UNLESS OTHERWISE NOTED.

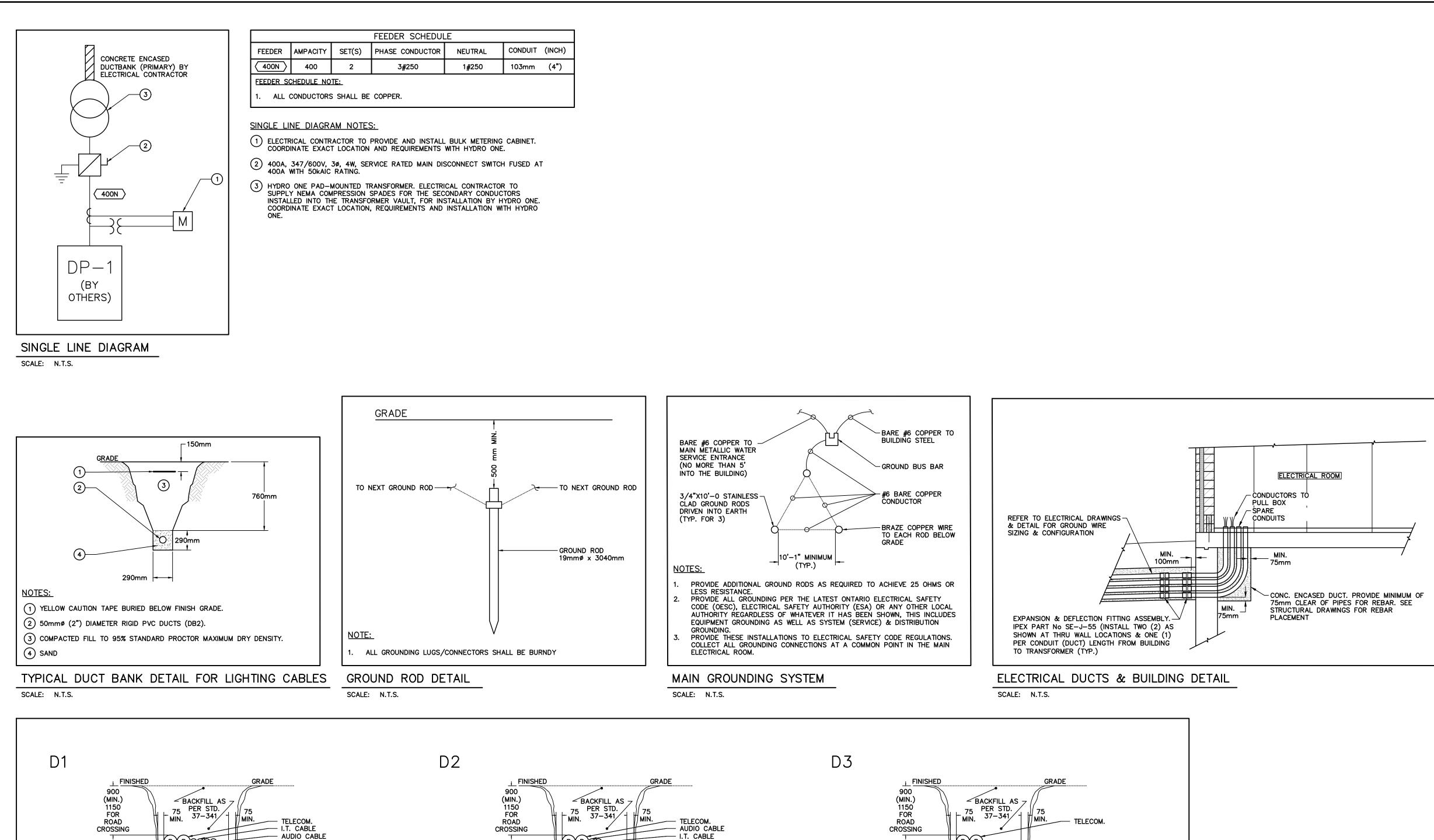
1. THIS DRAWING IS THE EXCLUSIVE PROPERTY OF C.F. CROZIER & ASSOCIATES INC. AND THE REPRODUCTION OF ANY PART WITHOUT	N	lo. I	ISSUE / REVISION	DATE: DD/MM/YYYY	, Engineer	Engineer	Project	
PRIOR WRITTEN CONSENT OF THIS OFFICE IS STRICTLY PROHIBITED.		1 1	DRAFT FOR REVIEW	13/01/2022				DUNDALK COMMERC
2. THE CONTRACTOR SHALL VERIFY ALL DIMENSIONS, LEVELS, AND DATUMS ON SITE AND REPORT ANY DISCREPANCIES OR OMISSIONS TO THIS OFFICE PRIOR TO CONSTRUCTION.						RELIMINARY		TOWNSHIP OF SO
3. THIS DRAWING IS TO BE READ AND UNDERSTOOD IN CONJUNCTION WITH ALL OTHER PLANS AND DOCUMENTS APPLICABLE TO THIS							Drawina	
PROJECT.						D BE USED FOR CONSTRUCTION		
4. DO NOT SCALE THE DRAWINGS.								SITE LIGHTING D
5. ALL EXISTING UNDERGROUND UTILITIES TO BE VERIFIED IN THE FIELD BY THE CONTRACTOR PRIOR TO CONSTRUCTION.					-			

CIAL BLOCK OUTHGATE		B CR	OZIER	40 Hui Colli	ARBOUREDGE BUILDING, RON STREET, SUITE 301, NGWOOD, ON L9Y 4R3 705 446-3510 T 705 446-3520 F
DETAILS	Drawn By	B.A.O.		Project	WWW.CFCR02IER.CA INFO@CFCR02IER.CA 1060-5384
	Scale	N.T.S.	^{зу} Р.W.	Drawing	E102



	No.	ISSUE / REVISION	DATE: DD/MM/YYYY	Engineer	Engineer	Project	
Ē	1	DRAFT FOR REVIEW	13/01/2022				DUNDALK COMMERCIAL BL
ŀ					1INARY		TOWNSHIP OF SOUTHGA
F					FOR CONSTRUCTION	Drawing	
╞							SITE PLAN – POWER & SYS

					10 12	X				-2
					- ur	State Market	orman 10			N
				<i>.V</i>	Alson sh					
	,			8	Sher,				HOWAY 10	×
		NERAL N	OTES.		ÿ	×	/			PLAN
	<u>GEI</u> 1. 2. 3.	SECONDA THE POIN ELECTRIC PROVIDE ALL DATA	RY FEEDS T T OF CONNI AL CONTRAC ESA CERTIF	ECTION WITI CTOR TO CO ICATE TO P	H 30 FEET ORDINATE ROJECT ON	COILED PER ELECTRICAL WNER UPON	R REQUIRE	EVE INTO THE MENTS TION INSPECTION ON OF WORK. NO SHARING	ONS ANI	þ
KINGS	4. 5.	CONDUIT ALL HEAI PULL BOX	RUN ON TH	E INSIDE (E AKER LINE ILDING. LINE	BY OTHERS RUNS FRO). M OUTSIDE I	IN A 1.5"	T TRANSITION CONDUIT WILL SPECIFIC HEA	ENTER	ΙΝΤΟ Α
C'S HIGHWAY NO		BUILDING. OTHERS). ALL I.T. I LINES WIL	I.G. POWER DATA RUNS L THEN BE	FROM OUTS	BE RUN SIDE WILL I ND TERMIN	TO AND TER ENTER INTO ATED ABOVE	MINATED A PULL B THE I.T.	TER INTO A PU ABOVE THE I.G OX INSIDE BUII RACK (BY OTH LATEST STAND	6. PANEL LDING. D HERS).	. (BY 04TA
NO. 10	9.	REQUIREM CONTRAC IT IS THE ERRORS/ DURING 1	ients. Tor to sue Responsie Contradict 'He tender	BMIT ALL SI BILITY OF TH TONS/DISCR PERIOD. SI	HOP DRAWI HE CONTRA EPANCIES HOULD CON	INGS TO ELE ACTOR/SUB- BETWEEN DF NTRACTOR/S	CTRICAL E CONTRACT RAWINGS A	NGINEER ON F OR TO IDENTIF ND/OR SPECIF ACTOR NOT IE	RECORD. FY ANY FICATION DENTIFY	S SAID
		THAT IS ELECTRIC OTHER DI GAS, STC ELECTRIC	MORE COSTI AL CONTRAC SCIPLINES F RM, BELL, / AL CONTRAC	LY OR ROBI CTOR SHALL REQUIRING E AND ROGER CTOR TO IN	JST. . COORDIN/ MBEDDED S. STALL FOU	ATE PRIOR T SERVICES, S IR (4) VEHIC	TO THE DU SUCH AS S	HALL ENFORCE CTBANK INSTA ANITARY, DOM	LLATION ESTIC W	WITH ATER, IED.
	14.	ELECTRIC LUMINIAIR PER REQU PROPOSE EXACT RI	AL CONTRAC E TYPE 'A'. JIREMENTS, D FOUNDATI EQUIREMENTS	CTOR TO SU CIRCUITING SITE ELECT ON WALL A S TO BE CO	JPPLY AND 5 TO BE CO RICAL CON ND CONDU DORDINATE) INSTALL PF OMPLETED B ITRACTOR TO IT ROUGH-II D PRIOR TO	ROPOSED I Y OTHERS D PROVIDE NS PRIOR ROUGH-II	3' CLEARANC TO BUILDING (IS.	- MOUNT E FROM CONSTRU	ED ICTION.
		DEVELOPI	IENT.	VIDE 400A,	600V, 3PH	I, 4W SERVIO	CE TO THE	PROPOSED C	OMMERIC	CAL
			IG RODS (3					WG. E111 FOR		
	2	DRAWINGS PROPOSE ELECTRIC PAD COM	5 TO ENGINE D PAD MOU AL CONTRAC PLETE WITH	EER FOR RE NTED TRAN CTOR TO PF ALL ACCES	VIEW. SFORMER (ROVIDE HY- SSORIES FO	C/W GROUNE -GRADE PRE DR A COMPL	DING GRID CAST TYP ETE INSTA	LE LATEST CO FOR PROPOSE E TP-48-1031 LLATION. COOF	D RESTA D TRANS RDINATE	AURANT. FORMER
	3	CABLES. PROVIDE 3#250 M SAND EN	SECONDARY CM PHASE (CASED SECC	UNDERGRO	UND FEED + 1#250 CTBANK AS	ER FROM TR MCM NEUTR S SHOWN ON	ANSFORME AL CONDU DWG. E1	L CLEARANCE R. PROVIDE T CTOR + GND 1 DETAIL. ALL	WO (2) S IN 4" P . CONDU	SETS OF VC CONDUIT CTORS
	4	ONTARIO PROPOSE CONFIRMA DUCTBAN	ELECTRICAL D HYDRO SE ATION FROM K AS REQUI	SAFETY CO ERVICE LOC HYDRO ON RED BY HY	DDE. ATION FOR E. ELECTRI DRO ONE.	PROPOSED CAL CONTRA	COMMERC	ORMANCE WITH AL BUILDING. PROVIDE PRIM OCATION AND	PENDING ARY SEF	RVICE
	5	ESTIMATE EXACT LO	CATION WIT	FOR ELEC H OWNER.	TRICAL ROO COORDINAT	E REQUIREM	IENTS WITH	MMERCIAL BUI		
	(6) (7)	CAMERAS	WITH PROJ	ECT OWNER	PRIOR TO			REQUIREMEN ESIGN BY OTH		CCTV
	8	TREES AN REQUIREM	IENTS.	TO BE REL	OCATED IN			ITING AND PO	WER & S	SYSTEMS
		- 1 ½" EXA	CONDUIT RE	EQUIRED FR N AND REQ	OM MENU UIREMENTS	BOARD BASE WITH PROJ	E TO VEHI	ELEC. ROOM): CLE DETECTOR R PRIOR TO R		
		– PRO – PRO	VIDE TWO (2	2) #8 AWG 2) #8 AWG	+ GND FC	OR MENU BO OR PRE-SALI OR GATEWAY	E BOARD.			
		– PRO		2) #8 AWG)R MENU BO)R PRE-SALI				
	(13)	PROVIDE SERVICE TELECOM TENANTS EXACT RE	TWO (2) – TERMINATED JUNICATION REPRESENT QUIREMENTS	Four (4") With Prof Rough-Ins Ative When S With Loc	DIAMETER Posed Buii S Shall B N Building AL Utilitie	CONDUIT AN LDING AT RE E CLEARLY S CONSTRUCT	ND FISH W EQUIRED LO STAKED AI TION COMM O ROUGH-I	RE FOR TELEC DCATION, CAPF ND IDENTIFIED IENCES, CONTF NS, ALL FINAL	PED END ON SITE RACTOR	S OF TO TO VERIFY
	14	PROVIDE PANEL FO INSTALLA	UNDERGROU DR SITE LIGH TION TO BE	ND FEEDER TING. PRO' IN CONFOR	FOR SITE /IDE TWO (MANCE WI	LIGHTING. P (2) #4 AWG TH ALL APP	ROVIDE OI + GND IN LICABLE O	NE (1) 20–AMI 53mm (2") f NTARIO ELECTI RCIAL BUILDIN	PVC CON RICAL S/	IDUIT. AFETY
	(15)	PANEL FO	OR SITE LIGH TION TO BE	TING. PRO	VIDE TWO (MANCE WI	(2) # 6 AWG TH ALL APP	+ GND IN LICABLE O	NE (1) 20–AMI 53mm (2") I NTARIO ELECTI RCIAL BUILDIN	PVC CON RICAL S/	IDUIT. AFETY
	(16)	PANEL FO	OR SITE LIGH TION TO BE	TING. PRO	VIDE TWO (MANCE WI	(2) <mark>#</mark> 8 AWG TH ALL APP	+ GND IN LICABLE O	NE (1) 20—AMI 53mm (2") I NTARIO ELECTI RCIAL BUILDIN	PVC CON RICAL SA	IDUIT. AFETY
IAL BLOCK UTHGATE				D		DZIE TING ENGIN	R 40 C	E HARBOURED Huron Stree Dllingwood, (705 446-3 705 446-3 www.cfcroz info@cfcroz	T, SUITE 3 ON L9Y 4 510 T 520 F zier.ca	301,
& SYSTEMS			Drawn By	B.A.O.	Design By	B.A.O./I.	Project S.			5384
			Scale	1:200	Check By	P.'	Drawin		-	E110

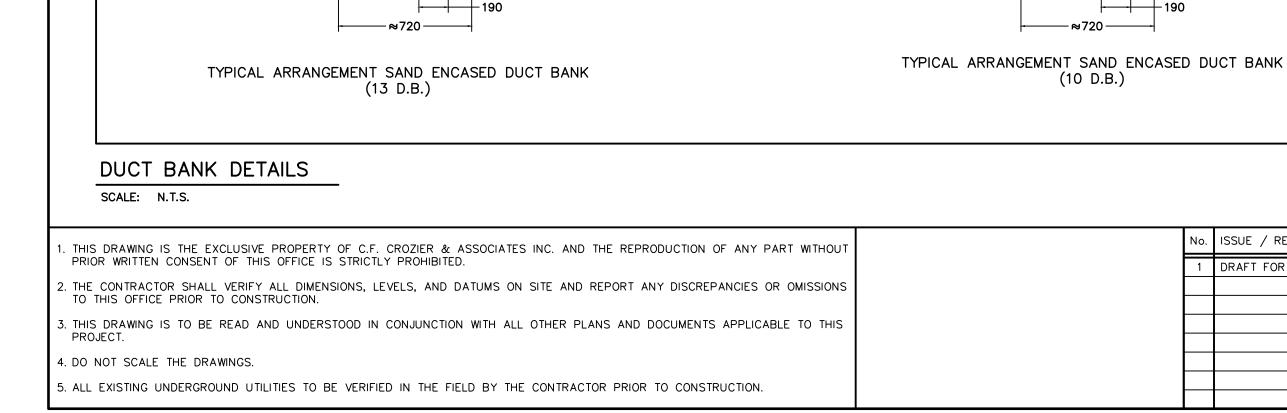


(B) B AT-

LIGHTING CABLE (TYP.)

≈300

100¹



– I.G. CABLE

2x#250 MCM Cu. (600V,

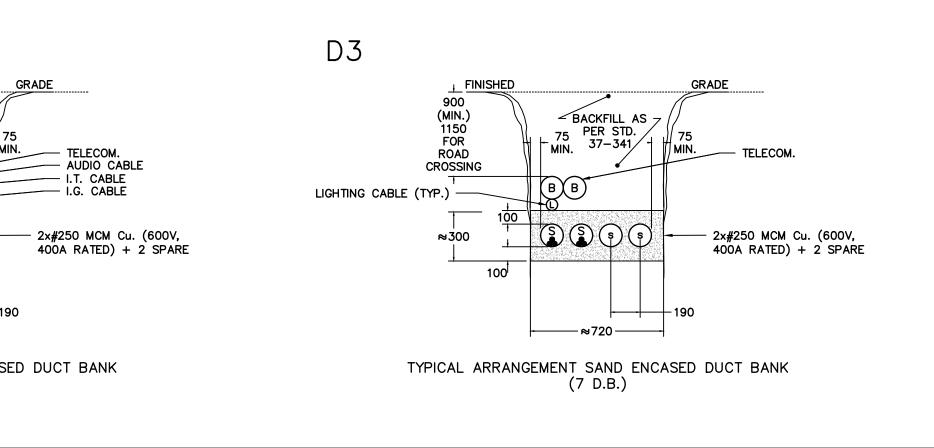
400A RATED) + 2 SPARE

B) B ATTA-


LIGHTING CABLE (TYP.)

≈300

100^l



Ν	٩ο.	ISSUE / REVISION	DATE: DD/MM/YYYY	Engineer	Engineer	
	1	DRAFT FOR REVIEW	13/01/2022	PRELIN	IINARY	DUNDALK COMMERCI TOWNSHIP OF SOU
				NOT TO BE USED FOR CONSTRUCTION	Drawing SINGLE LINE DIAGRAM & SITE DETAILS	



P.W.

N. T. S.